#### **2023 OECD ECONOMIC SURVEY OF SWEDEN**

From a challenging present towards a green future

STOCKHOLM, 14 JUNE 2023

**İ BARREN** 

@OECDeconomy

@OECD

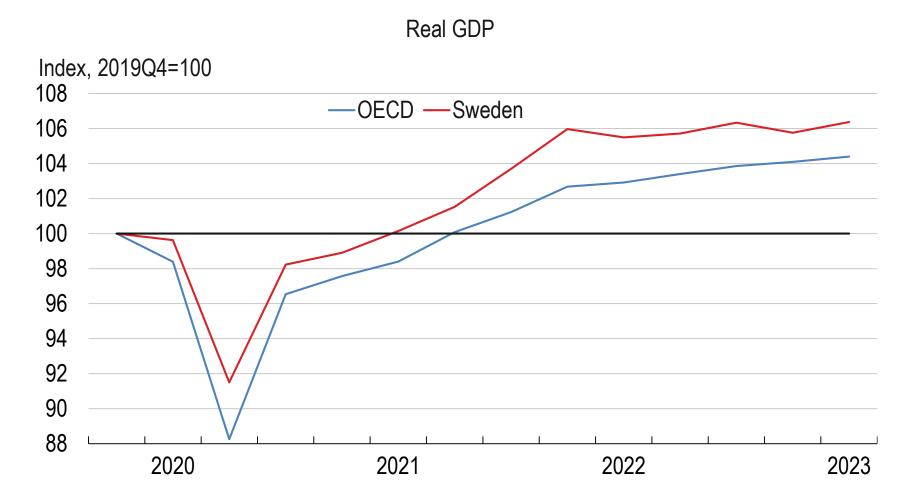
11



oe.cd/sweden

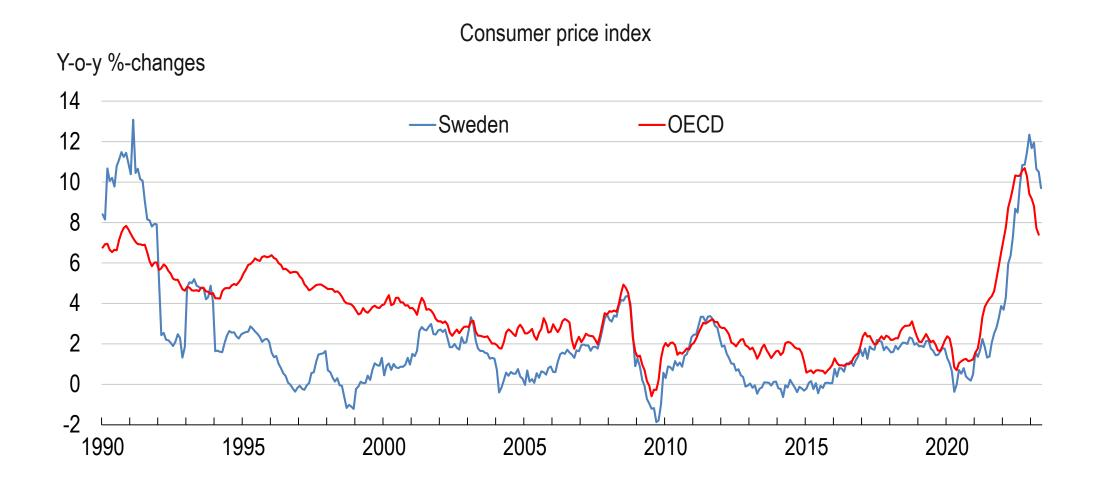
**T DO O T** 

### After rebounding strongly from COVID-19, the recovery has stalled



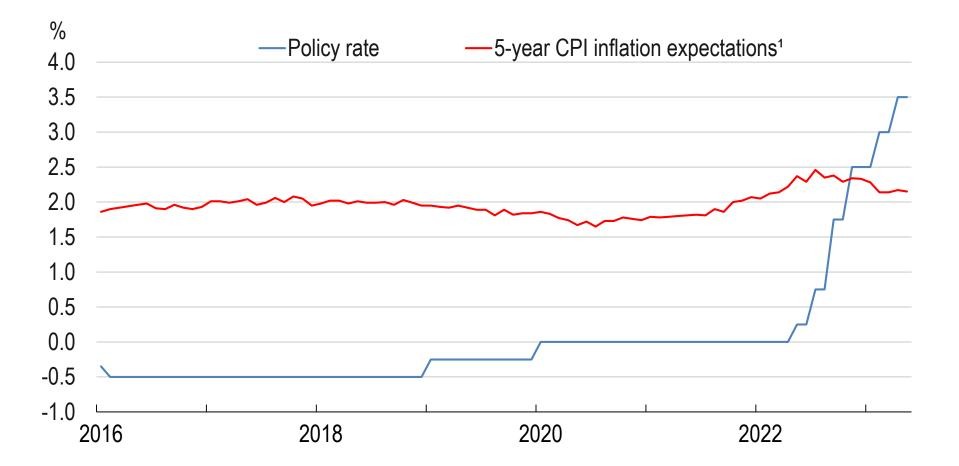
Source: OECD Economic Outlook database.

#### Inflation peaked at a 30-year high



Note: Last observation for Sweden is May 2023 and for OECD April 2023. Source: OECD (2023), Consumer price index.

# Monetary policy is appropriate, and needs to remain responsive to inflation and inflation expectations

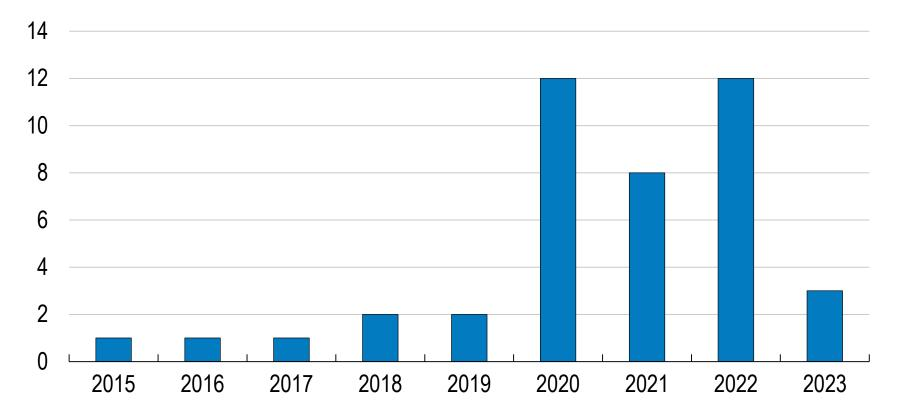


1. Money market participants' expectations. CPI stands for Consumer Price Index. Source: Riksbank.



## Reducing off-cycle spending decisions can help to safeguard fiscal sustainability

Number of extraordinary amendment budgets

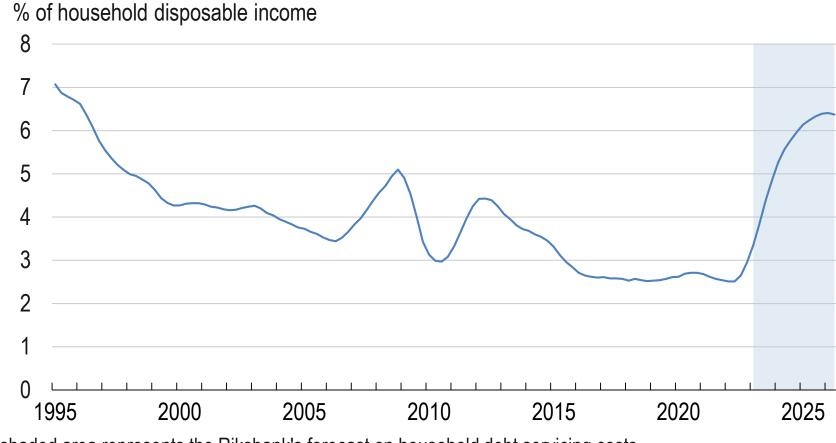


Note: Extraordinary amendment budgets are fiscal decisions taken outside the regular budget process. Source: Ministry of Finance of Sweden.

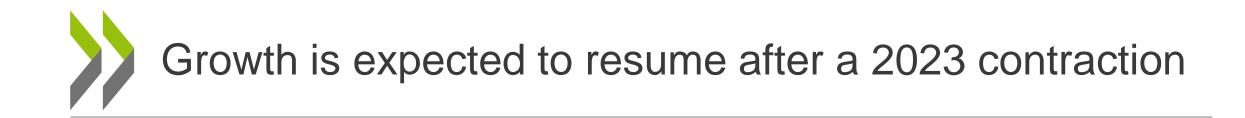


#### Households face rising debt servicing burdens

Household debt servicing cost



Note: The shaded area represents the Riksbank's forecast on household debt servicing costs. Source: Riksbank's Monetary Policy Report, April 2023.



Annual growth rates, %, unless specified

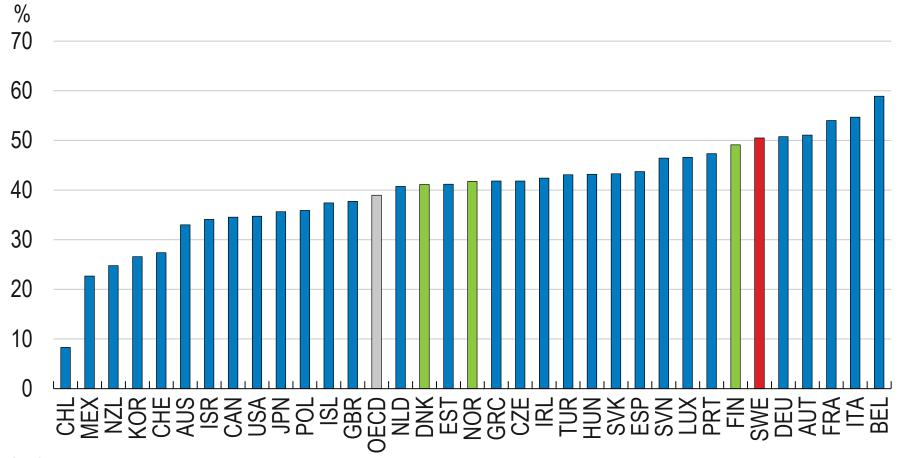
	2022	2023	2024
Real GDP	2.9	-0.3	1.4
Unemployment rate, %	7.5	7.9	8.0
Consumer price index	8.4	7.9	2.4
Fiscal balance, % of GDP	0.7	-0.4	-0.6

Reforms for stronger growth and a more inclusive labour market

ARBETSFÖRMEDLINGEN SWEDISH PUBLIC EMPLOYMENT SERVICE

# Reducing labour income taxes could prevent income shifting and increase work incentives

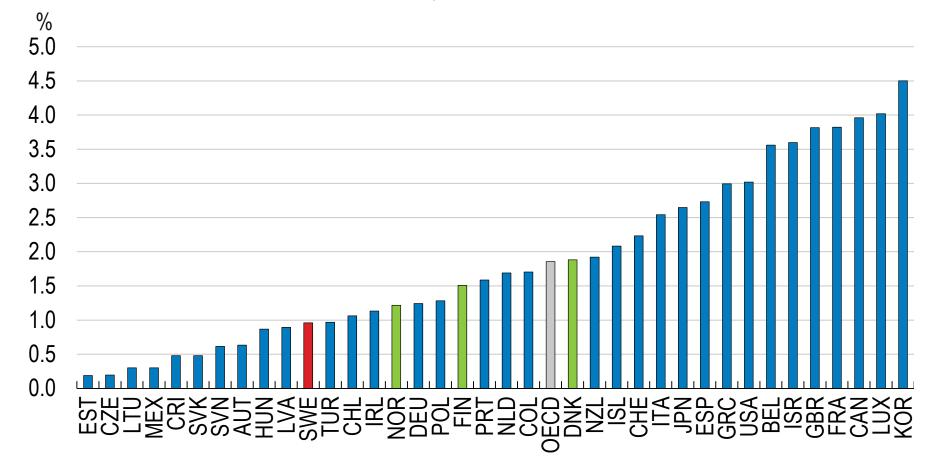
Tax wedge for a single person without children, earning 167% of the average wage, 2021



Source: OECD Taxing Wages.

### There is room to raise property taxes to improve the tax mix

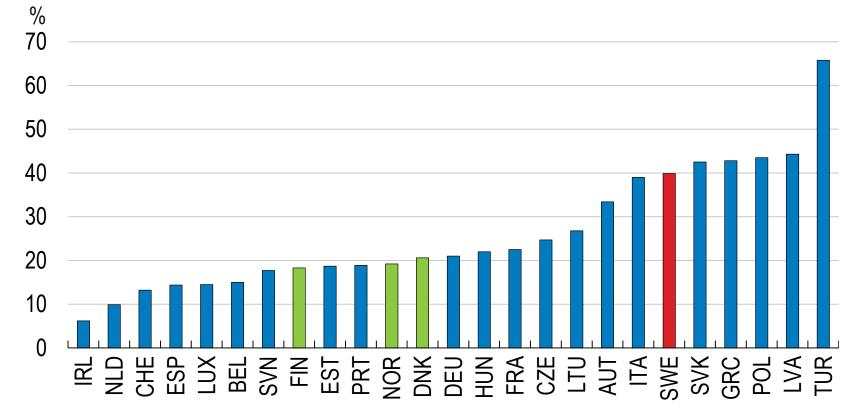
Tax on property, share of GDP, 2021<sup>1</sup>



1. Tax on property is defined as recurrent and non-recurrent taxes on the use, ownership or transfer of property. Source: OECD (2023), Tax on property (indicator).

### Relaxing rent controls could reduce overcrowding and improve labour mobility

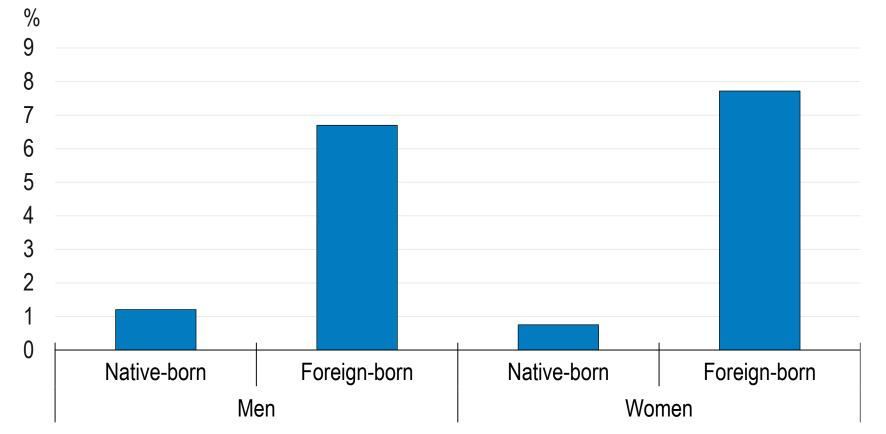
Overcrowding rate for the 20% households with the lowest income, 2021



Note: The overcrowding rate is defined as the percentage of households living in an overcrowded housing unit. 2020 data for Norway, the Slovak Republic, Switzerland and Türkiye. Source: Eurostat, Income and Living Conditions database.

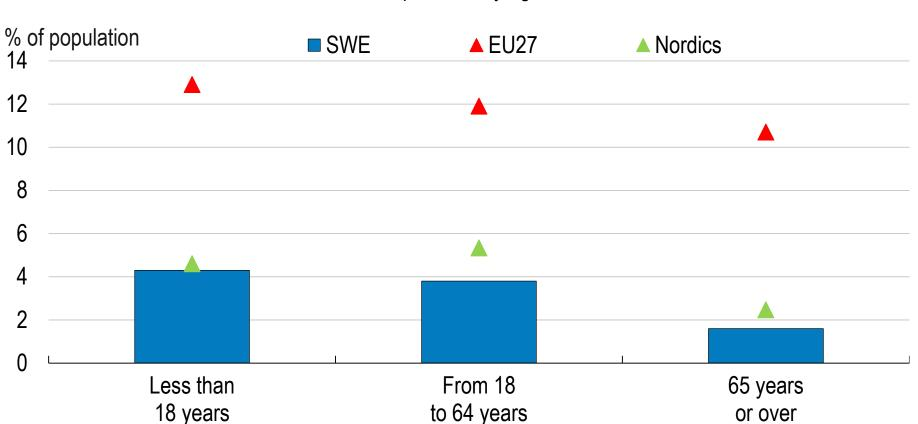
# Reviewing benefits and active labour market policies could reduce long-term unemployment





1. People who have been unemployed longer than 27 weeks, as a share of the 15-74 labour force. Source: Labour Force Surveys, Statistics Sweden.

# The pension system provides decent incomes, but sustainability and work incentives need to be reinforced



Material deprivation by age, 2021

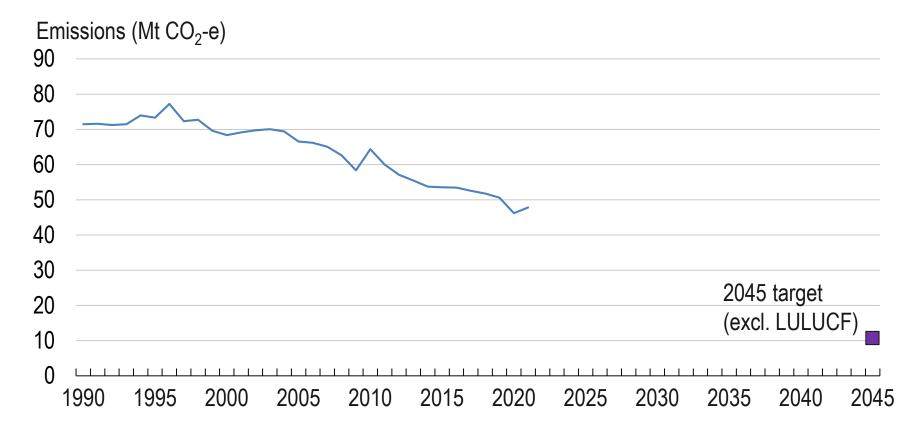
Note: Nordics is an average of values for Denmark, Finland and Norway. Data for Norway come from 2020. Source: Eurostat, Income and Living Conditions database.

### Climate policies and Sweden's green industrial revolution



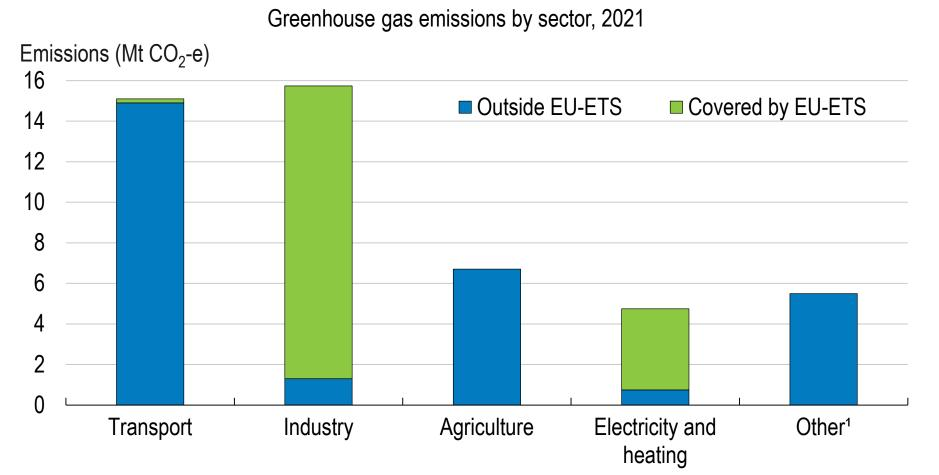
### Sweden's success in reducing emissions needs to continue

Total greenhouse gas emissions, excl. LULUCF



Note: LULUCF stands for Land use, land-use change and forestry. Source: Statistics Sweden.

### Policies in transport, agriculture and other non-ETS sectors need to be tightened

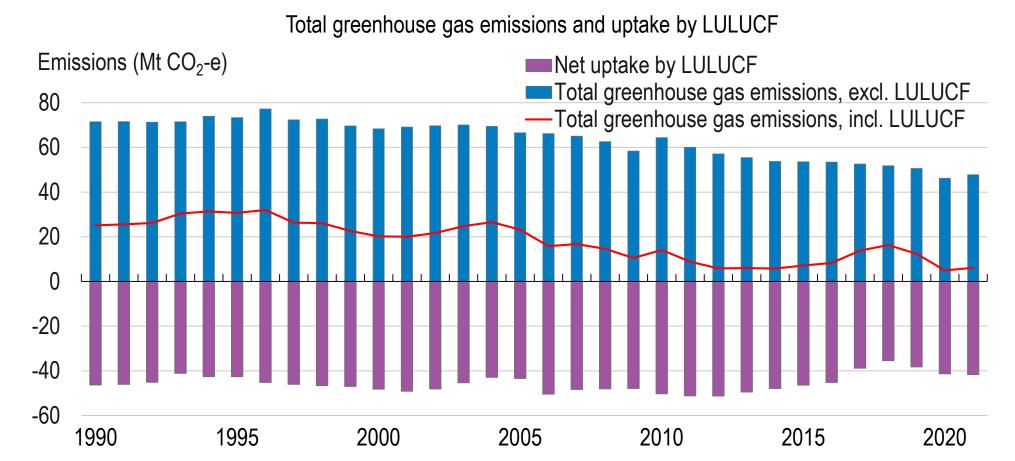


1. Emissions from waste, working machines and product use including solvents.

Note: ETS: Emissions Trading Scheme.

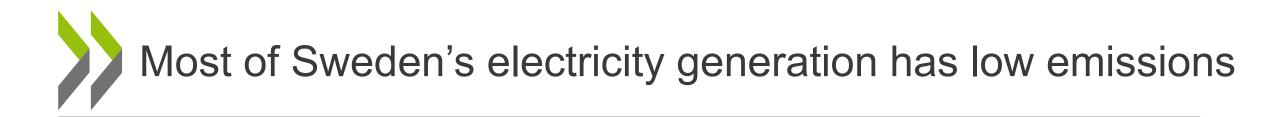
Source: The Swedish Environmental Protection Agency.

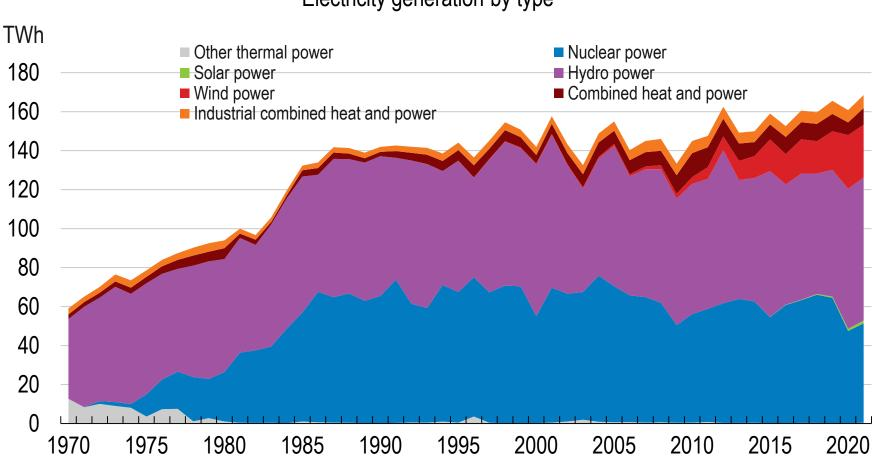
# Natural and engineered emission removals should be incentivised like emission reductions



Note: Net uptake by LULUCF (Land use, land-use change and forestry) is the annual increase in the amount of CO2 naturally stored in Sweden's forests and soil.

Source: Statistics Sweden.



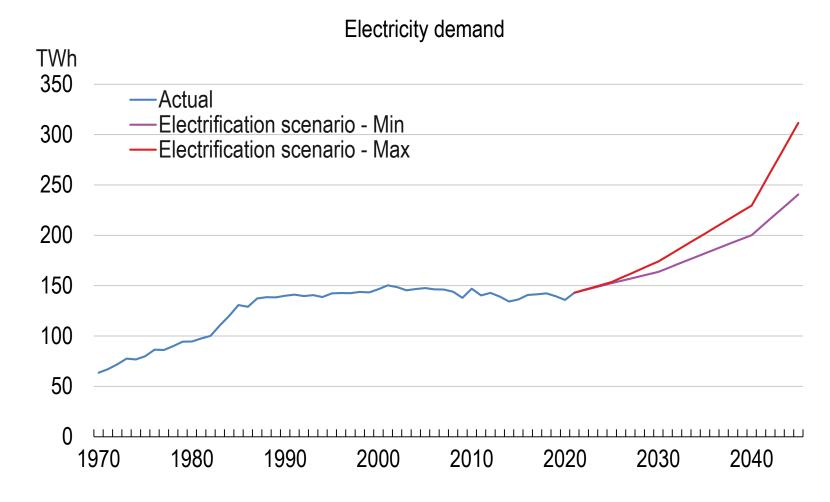


Electricity generation by type

Source: Statistics Sweden; Swedish Energy Agency.



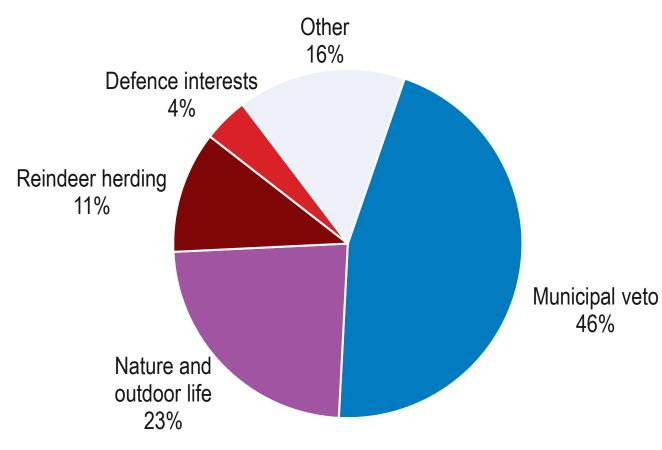
#### Electrification of industry and transport may double electricity demand



### Allocat municip

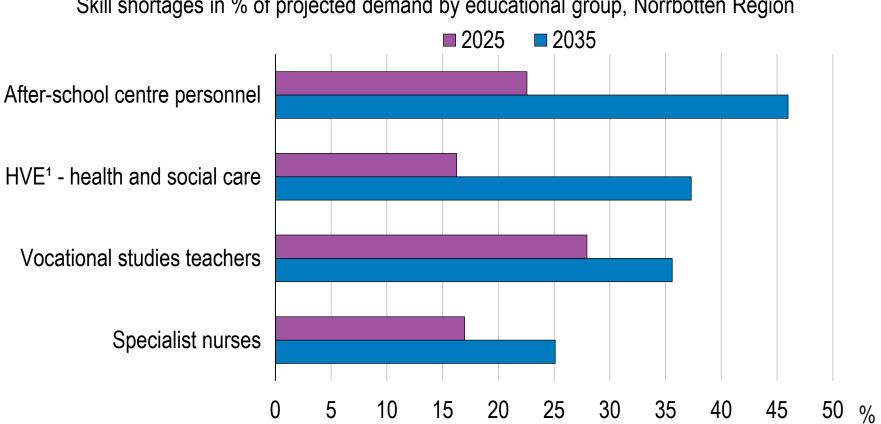
### Allocating a share of wind power profits to municipalities could reduce local resistance

Reasons for rejecting a wind power application, 2014-2021





#### Public services need staffing to support green industry growth in the North



Skill shortages in % of projected demand by educational group, Norrbotten Region

1. Higher vocational education. Source: Statistics Sweden, Regional Trends and Prognoses.

### 2023 OECD PUBLIC GOVERNANCE MONITOR OF SWEDEN

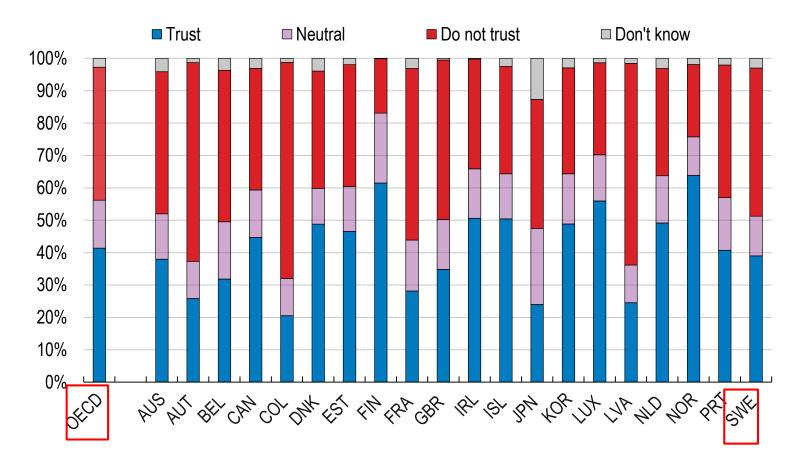
https://doi.org/10.1787/086f9b89-en

-min-



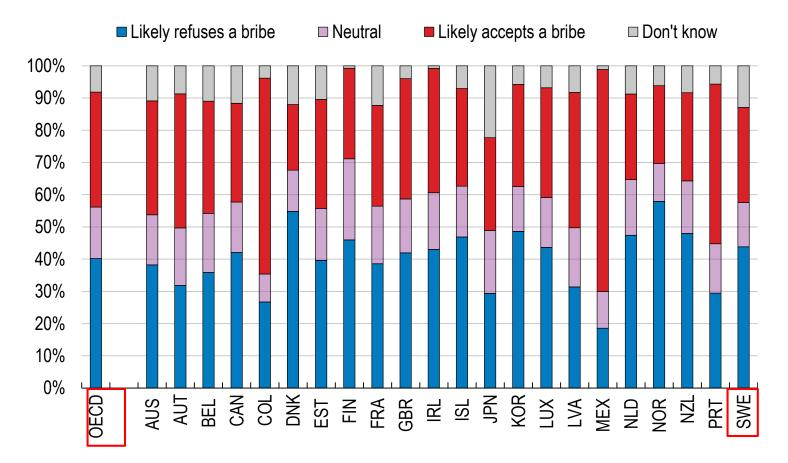


# Trust in the national government is slightly below the OECD average



Note: OECD shows the average values for the 20 OECD countries covered by the OECD Trust Survey and depicted in the figure. Source: OECD (2022), *Building Trust to Reinforce Democracy: Main Findings from the 2021 OECD Survey on Drivers of Trust in Public Institutions*; OECD (2021), *Government at Glance 2021*.

#### Sweden scores better than other OECD countries in perceived public sector integrity



Note: Within-country distribution of responses to the question "If a public employee were offered money by a citizen or a firm for speeding up access to a public service, how likely or unlikely do you think it is that they would refuse it?". Source: OECD (2022), *Building Trust to Reinforce Democracy: Main Findings from the 2021 OECD Survey on Drivers of Trust in Public Institutions*; OECD (2022), *OECD COVID-19 Recovery Dashboard*.

